+IJESRT

INTERNATIONAL JOURNAL OF ENGINEERING SCIENCES & RESEARCH TECHNOLOGY

SEPARATION OF MUSICAL NOTES OF DRUM, BASS, GUITAR AND VOCALS MELODY USING NON-NEGATIVE TECHNIQUE

Mr. Jaywant Vilasrao Patil *, Mr.Zakir Mujeeb Shaikh

* Department of Computer Engineering, N.K.Orchid College of Engineering, Maharashtra, India

ABSTRACT

Recently, Musical Notes separation of Musical signals source has been a focused research topic in digital signal processing particularly, in Music signal processing. The proposed Non-Negative decomposition method for the separation of musical notes from input recorded .wav file. The method is easy to execute, mathematically efficient. The proposed methodology contains the input .wav file is first transformed into time- frequency representation which is responsible for the generation of spectrogram which includes generation of windows with the help of sampling techniques. Afterwards, transformation of spectrogram into matrix form containing all non-negative elements, that why it is termed non-negative decomposition. Then by means of filtering or clustering technique it is possible to separate notes of musical sources and to recover the musical notes of respective musical source. Musical Notes separation has a lot of applications including speech recognition, Music up-mixing ,music

Musical Notes separation has a lot of applications including speech recognition, Music up-mixing ,music transcription, remixing and content creation, karaoke systems ,Audio post-production and re-mastering, Spatial audio and upmixing, Denoising (Separate noise speech , tools for remixing for disc jockeys or producers, (Remove background music from music, Remove bleed from other instruments) , instrument-wise equalizing and preprocessing in music analysis tasks.

KEYWORDS: — Excitation-Filter, Watermarking, Timbre., Non-Negative Decomposition, Spectrogram, Short Time Fourier Transform, Informed source separation

INTRODUCTION

In the current era, Musical source separation has been a central research topic in digital signal processing, particularly, in music signal processing with applications in speech recognition, Music up-mixing ,music transcription, remixing and content creation, karaoke systems ,Audio post-production and re-mastering, Spatial audio and upmixing, Denoising (Separate noise speech , tools for remixing for disc jockeys or producers, (Remove background music from music, Remove bleed from other instruments) , instrument-wise equalizing and preprocessing in music analysis tasks. Musical sources are however often strongly related in time and frequency, and without extra knowledge about the musical sources signals, a decomposition of a recording is often not feasible. To solve this complex task, many methods have recently been come into existence that exploit the presence of a musical score. The extra instrumentation and note information provided by the score guides the process of separation, leading to significant improvements in terms of separation quality and performance of separation. A major task in utilizing this heavy source of information is to bridge the gap between high-level musical events specified by the score and their corresponding realizations of acoustics in an musical recording.

In general, Musical source separation methods often based on assumptions, such as the availability of multiple channels or the statistical independence of the musical source signals, to identify and separate individual musical notes. In music, however, such assumptions are not acceptable in many cases. e.g. musical sources often outnumber the channels of information, such as a string quartet recorded in two channel stereo. Also, Musical sources in music are typically highly correlated in time and frequency: instruments follow the same rhythm patterns and play notes that are related by harmonics. High statistical methods such as analysis by independent components or nonnegative matrix factorization thus, often fail to completely recover individual sound objects from music mixtures. Perfect-quality musical source separation for general music remains an major problem. One of the approach is to use known spectrotemporal properties of the musical sources to facilitate the separation e.g. in a time-frequency representation, percussive instruments typically exhibit structures in the frequency direction(short bursts of broadband energy)

http://www.ijesrt.com@International Journal of Engineering Sciences & Research Technology

ISSN: 2277-9655 (I2OR), Publication Impact Factor: 3.785

while harmonic instruments usually lead to structures in the direction of time (slowly changing harmonics). A lot of instruments, however, emit similar energy patterns, and thus they are hard to distinguish based on spectrotemporal characteristics alone. To overcome these problems, various approaches presented in recent years exploit (user generated) annotations of a recording as extra previous prior knowledge. For example, to simplify the process of separation, one able to specify the fundamental frequency of instruments , manually assign harmonics in a spectrogram to a specific source [4], or provide timing information for instruments. However, likewise such annotations generally lead to a significant increase in separation performance, their creation can be a complex task.

MOTIVATION AND RELATED WORK

Separation of musical notes by Excitation-Filter Model:

It is method for separation of musical notes of individual musical instruments. The mixture input is designated as a addition of the frequency spectra of separate musical notes which are further denoted as a multiplication of filters and excitations [2]. The excitations are limited to spectra of harmonics and their fundamental frequencies are calculated in advance for using a multiple path estimator, and the filters are limited to have responses of smooth frequencies by designing them as an addition of individual functions on the scale of Mel-frequency A very good expectation-maximization (EM) algorithm [2] is which combinely learns the responses of filter and manages the musical notes (Excitations) to instruments(filters). There are separation algorithms have been put which are based on factorization of matrix of the input spectrogram. The methods approximate the magnitude $y_t(k)$ of the mixture spectrum in frame t and at frequency p as a weighted addition of basis functions as

$$\widehat{y}_t(p) = \sum_{m=1}^m g_{m,t} \ b_m(p)$$

where g_m , t is the gain of basis function m in frame t, and $b_m(p)$, m = 1,...,M represents bases. It means that the signal is represented as a addition of individual components having a fixed spectrum and a time-varying gain.

Watermarking-Based Method for Notes Separation of Musical Signals:

In this method the estimation of several Musical source notes from a one observation of their mixture. There are a specific two levels coder–decoder configuration. At the coder, musical source Musical signals are considered for availability before the input musical signal is processed. Each Musical source signal is having a set of parameters that provide another useful information needed for separation. This method is using a watermarking method [4] to embedded this information about the Musical source signals into the input musical source signal. At the decoder level, the watermark is retrieved from the mix input signal to activate an final-user who has not permission to access to the original musical source separation (ISS). Thus, several instruments musical notes or voice musical notes can be separated from a only one piece of music signal to enable after-mixing processing like control for volume, addition of echo, specialization, or transformation of timbre. Better performances are received for the segregation of three musical source signals, from mix input music of voice and music signals. The descriptor of the source signal Mi is defined as the energy ratio between a molecule of and the corresponding molecule of the mix y,

$$E_{M_{i}}(p,q) = \frac{\sum(f,t) \in \{p \times q\} | m_{t}^{S_{i}}[f]^{2}}{\sum(f,t) \in \{p \times q\} | m_{t}^{x}[f]^{2}}$$

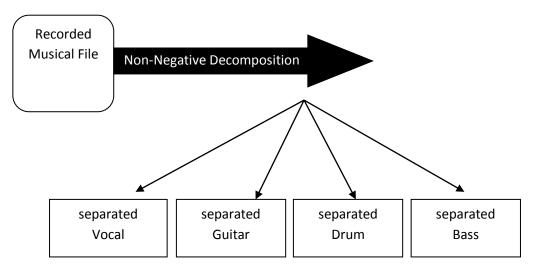
This ratio is $E_{M_{i/x}}(p,r)$ quantized to using a scalar quantizer and the resulting index is added as watermark information into the mix molecule M_{pr} using $Q_2(1, f)$ At the decoder, the descriptor is extracted and decoded. The molecule of the source signal is then re-constructed by the corresponding mix molecule M_{pr} weighted by according to,

$$\widehat{M}_{pr}^{M} = M_{pr}^{y} \times \sqrt{\widehat{E}_{\frac{S_{i}}{x}}}(p,r)$$

This is done for each molecule of each musical source signal. Hence, the separation is based on molecular energy segregation. The above mentioned techniques required a lot of improvement with the results.

PROPOSED APPROACH AND IMPLEMENTATION

The separation of Musical Notes of Musical source has been the latest research area in the field of technology and signal processing which has a lot of applications as discussed above. For the process of separation to be done, we need a recorded or Mixed musical file containing Musical notes of Bass, Drum, Guitar and Vocals. We have professionally recorded Musical File to carry out the separation. The basic architecture of the system is as shown in the following figure 1.0. We have used the non-negative decomposition technique for the separation purpose.



Basic Architecture of Separation

The professionally recorded or Mixed Musical File is initially converted into spectrogram with the help of Short Time Fourier Transform (STFT). Then, the generated spectrogram is converted into the matrix form with the help of windowing and sampling techniques. The Generated Matrix contains all the elements which are non-negative. Therefore this method involves the generation of Matrix containing all non-negative elements ,so termed as Non-Negativity approach. The Matrix again decomposed into Musical Notes with the help of Non-Negative Factorization technique. The generated musical notes are fed into iterative spectral matching with the available dataset of Drum and Bass. Then, the matching musical notes are clustered and resynthesis of musical notes has been done with maximum performance and accuracy.

Graphical User Interface Design:

Musica	al Notes Separation
Edit Text	Browse
Play input File Ge	enerated Spectrogram
Push For the separation	
1_Separated_Component	2_Separated_Component
3_Separated_Component	4_Separated_Component

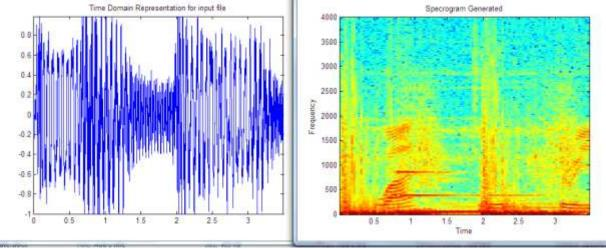
Graphical User Interface

RESULTS AND DISCUSSION

a) Browse The Input Musical File:

	select input fi	e				X
Musical Notes Separation	Look m	👔 input_Outpu	t.	•	• E 🖒 I	.
	23	Name		Title		Contributing art
Browse	Recent Places	2 input1.www				
		input2.way				
Generated Spectrogram	Desktop					
1						
Push For the separation	Libraries					
	1					
	Jaywant					
1_Separated_Component 2_Separated_Component	Network					
	Network					
_Separated_Component 4_Separated_Component		*	10			
		Fie name:	input1 may		•	Open
		Files of type:	Al Files			Cancel

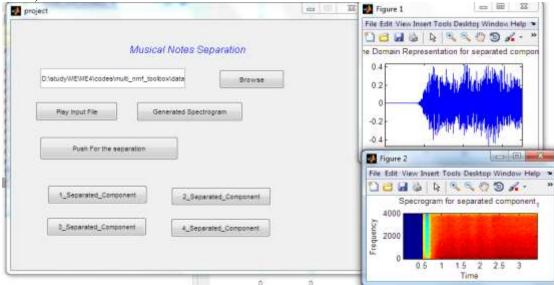
Browse the Musical File



b) Click On To Show Waveform And Spectrogram:

Spectrogram Generation

c) Results After Click On Separated Component _1 (Drum) Notes (Same For Other Separated Notes)



Listen and Spectrogram of Separated Drumr Notes

As seen in the above graphically represented results, in the fig. 1.0 shows browse the input file.Fig.2.0 shows the results after clicking on show waveform and spectrogram push button and finally fig 3.0 shows the separated guitar notes with spectrogram shown. In the same way when we click on the separated voice or separated drum we able to listen the separated musical notes with spectrogram .

CONCLUSION

From the above results, it should be concluded that the musical notes Bass, Drum and Human vocals with Guitar can be separated from each other according to their musical source by using Non-Negative Decomposition methodology. The accuracy obtained by this technique is very much good as compared to the existing techniques.

FUTURE SCOPE

The separation of Musical Notes from recorded musical file is a laborious task. By the proposed technique we get the results. It is work well with limited number of sources. As the number of sources goes on increasing in the recorded file the results can not show the expected performance. So with the increasing number of musical sources, separation of musical notes of sources is the future scope for the musical Notes Separation.

http://www.ijesrt.com@International Journal of Engineering Sciences & Research Technology

REFERENCES

- Jaywant Vilasrao Patil and Zakir Mujeeb Shaikh "Musical Notes Separation Using Non-Negativity Approach" International Journal of Innovative Research in Science, Engineering and Technology, Vol. 4, Issue 3, March 2015.
- [2] Anssi Klapuri, Tuomas Virtanen, Toni Heittola " Sound Source Separation In Monaural Music Signals Using Excitation-Filter Model And Em Algorithm", Academy of Finland, (Centres of Excellence in Research 2006.
- [3] Jean-Louis Durrieu, Associate Member, IEEE, Bertrand David, Member, IEEE, and Gaël Richard, Senior Member, IEEE "A Musically Motivated Mid-Level Representation for Pitch Estimation and Musical Audio Source Separation" IEEE Journal of Selected Topics In Signal Processing, Vol.5, No.6, October 2011.
- [4] Mathieu Parvaix, Student Member, IEEE, Laurent Girin, and Jean-Marc Brossier "A Watermarking-Based Method for Informed Source Separation of Audio Signals With a Single Sensor" IEEE Transactions on Audio, Speech, and Language processing, vol.18, no. 6, august 2010.
- [5] Sebastian Ewert, Bryan Pardo, Meinard Müller, and Mark D. Plumbley "Score-Informed Source Separation for Musical Audio Recordings" IEEE Signal Processing magazine May 2014.
- [6] T.Virtanen, "Sound source separation using sparse coding with temporal continuity objective," in Proc. ICMC, 2003, pp.231–234.
- [7] A. Ozerov, C. Févotte, R. Blouet, and J.-L. Durrieu, "Multichannel nonnegative tensor factorization with structured constraints for user-guided audio source separation," in Proc. IEEE Int. Conf. Acoustics, Speech, Signal Processing (ICASSP), 2011, pp.257-260.
- [8] J.-L. Durrieu, G. Richard, B. David, and C. Févotte, "Source/filter model for unsupervised main melody extraction from Polyphonic audio signals" IEEE Transactions Audio, Speech Lang. Processing vol 18,no.3,pp.564-575.
- [9] Joachim Fritsch, Master's Thesis "High Quality Musical Audio Source Separation" Queen Mary, University of London August 2012.
- [10] E. Vincent, "Musical source separation using time-frequency source priors", IEEE Transactions on Audio, Speech and Language Processing, vol. 14, no. 1, pp. 91-98, Jan.2006.
- [11] F. Fuhrmann and P. Herrera, "Polyphonic Instrument Recognition for exploring semantic Similarities in Music", in Proc of the 13th Int Conference on Digital Audio Effects DAFx10 Graz Austria, 2010, pp. 1-8.
- [12] G. Siamantas, M. Every, and E. Szymanski, "Separating sources from single-channel musical material: A review and future directions", in Proc. of Digital Music Research Network Conference, 2006, pp. 2-5.
- [13] P. Sprechmann, P. Cancela, and G. Sapiro, "Gaussian mixture models for score-informed instrument separation," in Proc. IEEE Int. Conf. Acoustics, Speech, Signal Processing (ICASSP), 2012, pp. 49–52.
- [14] A. Liutkus, S. Gorlow, N. Sturmel, S. Zhang, L. Girin, R. Badeau, L. Daudet, S. Marchand, and G. Richard, "Informed audio source separation: A comparative study," in Proc. European Signal Processing Conf. (EUSIPCO), 2012, pp. 2397–2401.
- [15] M. Goto, "A real-time music-scene-description system: Predominant-F0 estimation for detecting melody and bass lines in real- world audio signals," Speech Commun. (ISCA J.), vol. 43, no. 4, pp. 311–329, 2004

AUTHOR BIBLIOGRAPHY

Mr Jaywant Vilasrao Patil He received B.E degree in Computer Science and Engineering from University of Mumbai, Maharashtra, India and pursuing the M.E. degree in Computer Science and Engineering in Nagesh Karajagi Orchid College of Engg. & Technology, Solapur, India. He is doing his dissertation work under the guidance of Mr. Shaikh Z. M. ,Assistant Professorat Nagesh Karajagi Orchid College of Engg. & Technology, Solapur, Maharashtra, India
Mr.Zakir Mujeeb Shaik He received BE degree in Computer Science and Engineering fro Dr. BabaSaheb Ambedkar University, Aurangabad, Maharashtra, India and ME Computer from BVU Pune, Maharashtra, India . He is presently working as an Assistant Professor in Nagesh Karajagi Orchid College of Engineering and Technology, Solapur, Maharashtra, India. His research area includes Image Processing, Database and software Engineering.